



#### **Features**

- Support HART Short/Long frame
- Support HART Burst mode
- Allow two HART Masters
- Support Modbus/TCP(UDP) Format
- Support Modbus Slave / HART Master Mode
- Support Firmware Update via Com Port
- Support On-line Replacement of HART Devices
- Support Acquire Long Frame Address Automatically
- Provide LED indicators
- 4KV ESD Protection



# HRT-711 / HRT-711-UTA

Modbus TCP/UDP to HART Gateway

#### Introduction

The HRT-711 Gateway is specially designed for the master device of HART protocol. It allows the Modbus TCP/UDP master device to access the HART slave devices. These HART devices may be a transmitter, an actuator, a current output device and so forth. In addition, we also provide the utility software for users to configure the HRT-711. By using this module, users can integrate their HART devices into Modbus network easily.

#### Modbus Support

Support the following Modbus commands

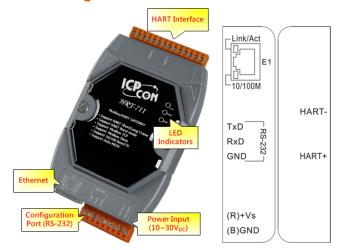
Code	Name	Description
01	Read Coil Status	Read the ON/OFF status of discrete outputs in the slave
02	Read Input Status	Read the ON/OFF status of discrete inputs in the slave
03	Read Holding Registers	Read the binary contents of holding registers in the slave
04	Read Input Registers	Read the binary contents of input registers in the slave
05	Force Single Coil	Write a single output to either ON or OFF in the slave
06	Preset Single Register	Write an integer value into a single register in the slave
15	Force Multi. Coils	Write each coil in the sequence of coils to either ON or OFF in the slave
16	Preset Multi. Registers	Write a block of contiguous registers in the slave

#### Utility Features

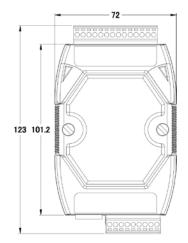
- Read/Write HART device by HART command
- Provide diagnostic Information
- Read/Write module configuration of the HRT-711
- Show Modbus address of HART command



#### Pin Assignments



#### Dimensions (Units: mm)

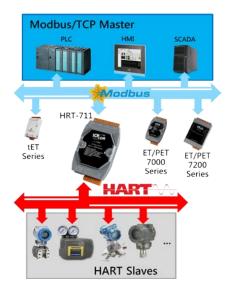


Website: http://www.icpdas.com

## Hardware Specifications

Ethernet Interface				
Ethernet	RJ-45 with 10/100Base-TX Ethernet Controller (Auto-negotiation, Auto-MDIX)			
UART Interface (For Co	nfiguration)			
COM 1	RS-232(3 wire) with 9-pin screwed terminal block			
HART Interface				
HART Channel	1			
HART Interface	2-pin screwed terminal block			
HART Device	2-wired or 4-wired HART devices			
HART Topology	Point to Point or Multi-Drop			
HART Data	Only Digital Data			
HART Frame Type	Short and Long Frame			
Burst Mode	Supported			
Max. HART Device	15			
Loop Resistor	250 $Ω$ resistor by Jumper			
Isolation	Follow UL1577 Spec.			
Hardware				
Watchdog	Watchdog IC			
ESD Protection	4 kV class A			
Power supply	Unregulated +10 ~ +30 VDC			
Protection	Power reverse polarity protection, Over-voltage brown-out protection			
Power Consumption	1 W			
Mechanism				
Installation	DIN-Rail or Wall Mounting			
Dimensions	72 mm x 35 mm x 121 mm (W x L x H) Detail			
Environment				
Operating Temp.	HRT-711: -25 ~ +75 °C			
Storage Temp.	HRT-711-UTA: -40 ~ +75 °C HRT-711: -30 ~ +80 °C HRT-711-UTA: -40 ~ +80 °C			
Humidity	10% ~ 90% RH, non-condensing			

### **Application**



## Ordering Information

HRT-711 CR	Modbus TCP/UDP to HART Gateway (RoHS)
HRT-711-UTA CR	Modbus TCP/UDP to HART Gateway (-40°C Application), (RoHS)